

Claremont McKenna College CIRP Freshman Survey 2018 Results

First-time, Full-time Freshmen

Claremont McKenna College N=186

Private/Nonsectarian 4yr Colleges-very high selectivity N=3,077

INCOMING FIRST-YEAR STUDENTS

The CIRP Freshman Survey (TFS) collects important information on what your incoming students are like before they experience college. Key sections of the survey examine:

- College admissions decisions
- Financing college
- High school experiences and behaviors
- Knowledge, skills and abilities
- Expectations for college-major and career
- Expectations for college life



Table of Contents

Demographics

Gender Identity

Race/Ethnicity

Distance from Home

College Admissions Decisions

College Applications

Accepted/Attending First Choice

Reasons for Attending College

Reasons for Attending *This* College

Financing College

Funding Sources

Financial Aid

Ability to Finance Education

High School Experiences

Academic Preparation

Habits of Mind

Pluralistic Orientation

Academic Self-Concept

Civic Engagement

Health and Wellness

College Preparation

Summer Bridge Program

AP Coursework

Science/Research Self-Efficacy

Expectations for College: Major and Career

Intended Major

Pre-Med or Pre-Law

Intended Career

Time-to-Degree

Degree Aspirations

Expectations for College Life

Engagement

Academic Behaviors

Student Mobility



A Note about CIRP Constructs

We use the CIRP Constructs throughout this PowerPoint to help summarize important information about your students from the TFS.

Constructs statistically aggregate the results from CIRP questions that tap into key aspects of the college experience. They focus on student traits and institutional practices contributing to students' academic and social development.

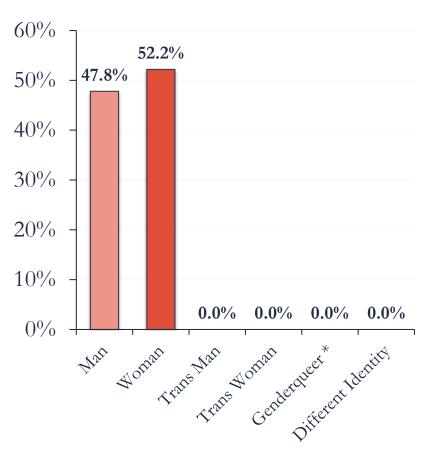
Return to contents 2018 The Freshman Survey



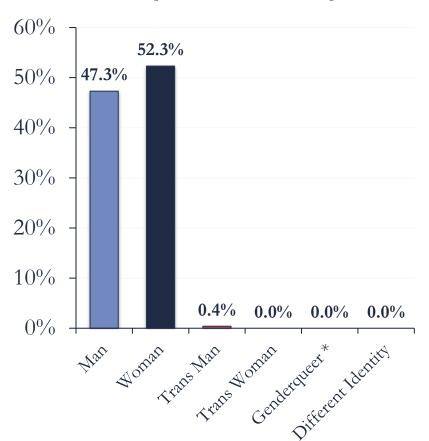
Demographics

Gender Identity

Your Institution



Comparison Group

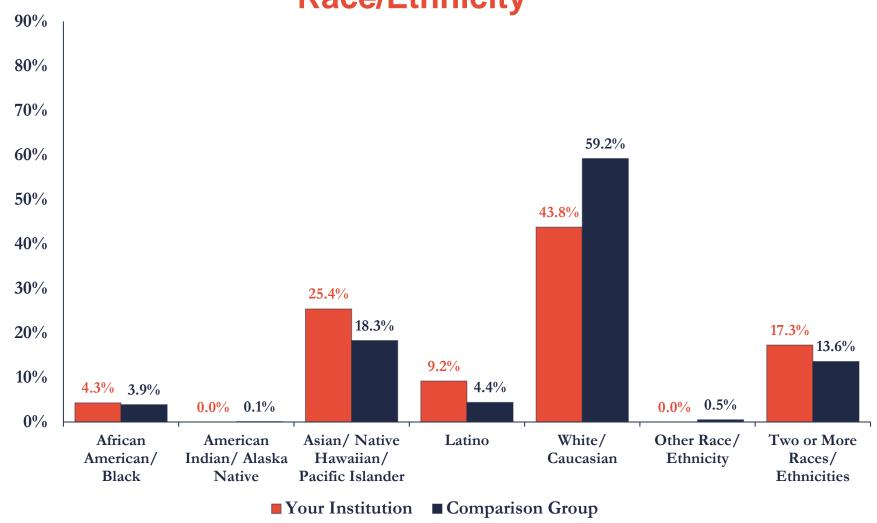


Return to contents



Demographics

Race/Ethnicity



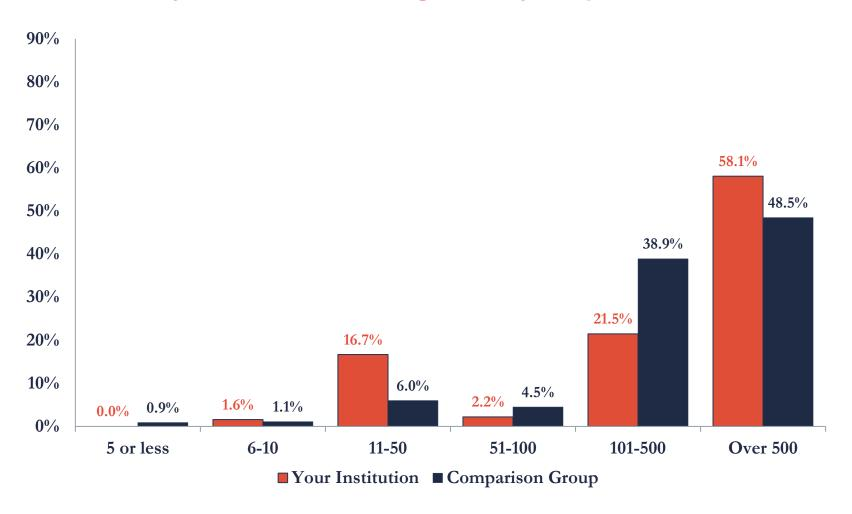
2018 The Freshman Survey Return to contents

6



Demographics

How many miles is this college from your permanent home?





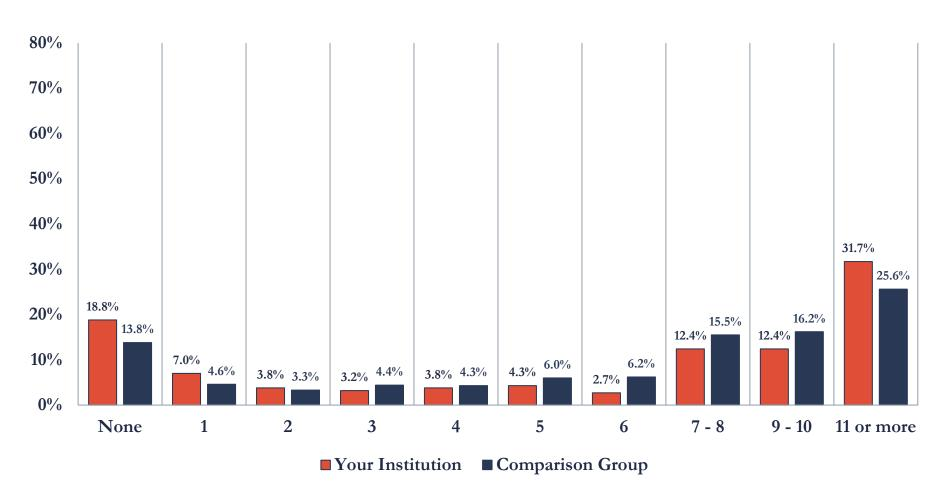
College Admissions Decisions

Many factors impact incoming students' college choice, including the benefits they see in attending college and considerations about which specific college to attend.



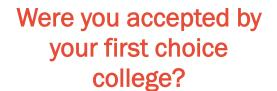
College Admissions Decisions

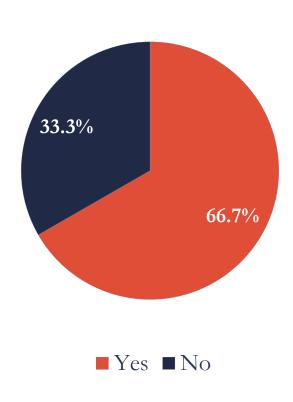
To how many colleges <u>other than this one</u> did you apply for admission this year?



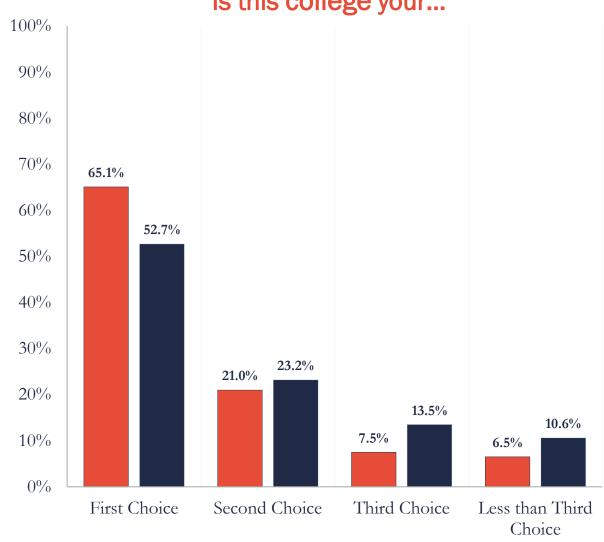


College Acceptance







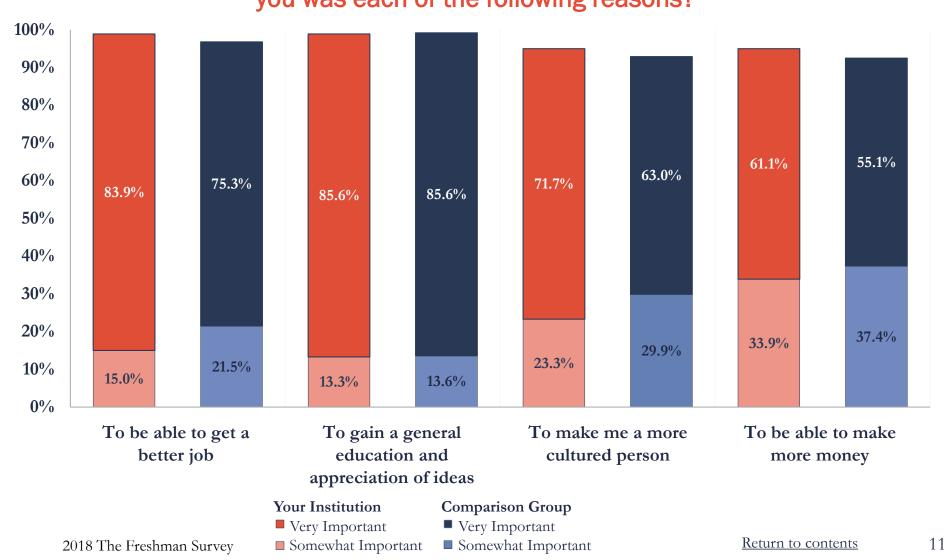


■ Your Institution **■** Comparison Group

10 Return to contents 2018 The Freshman Survey

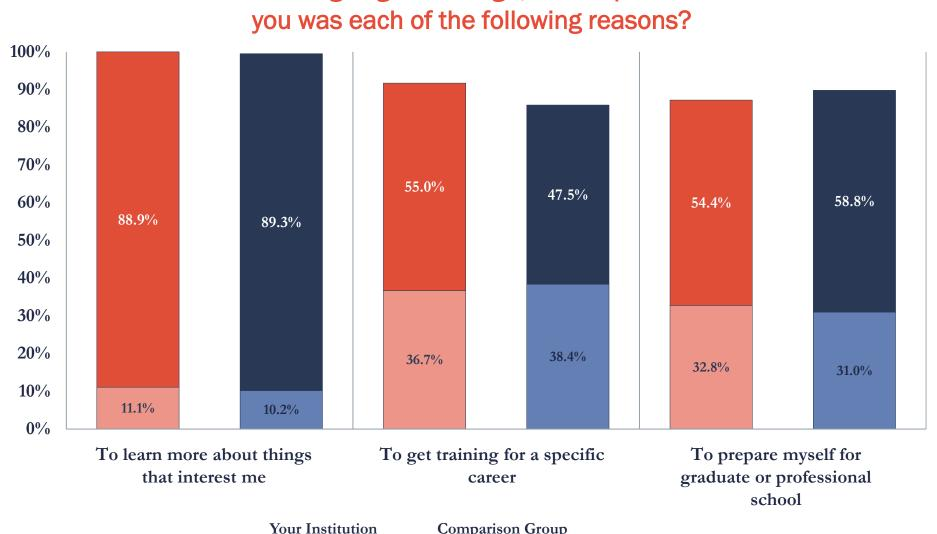


In deciding to *go to college*, how important to you was each of the following reasons?





In deciding to go to college, how important to you was each of the following reasons?

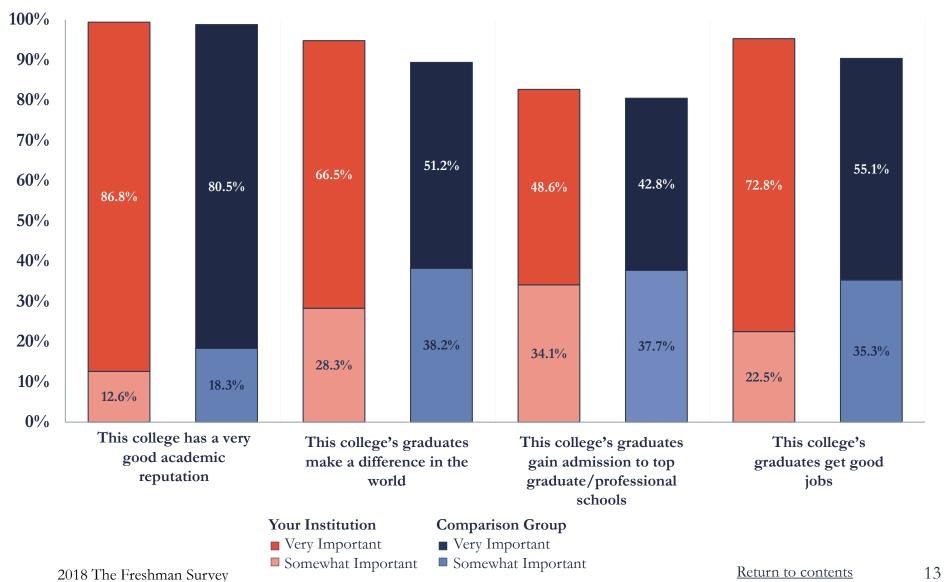


■ Very Important

■ Somewhat Important

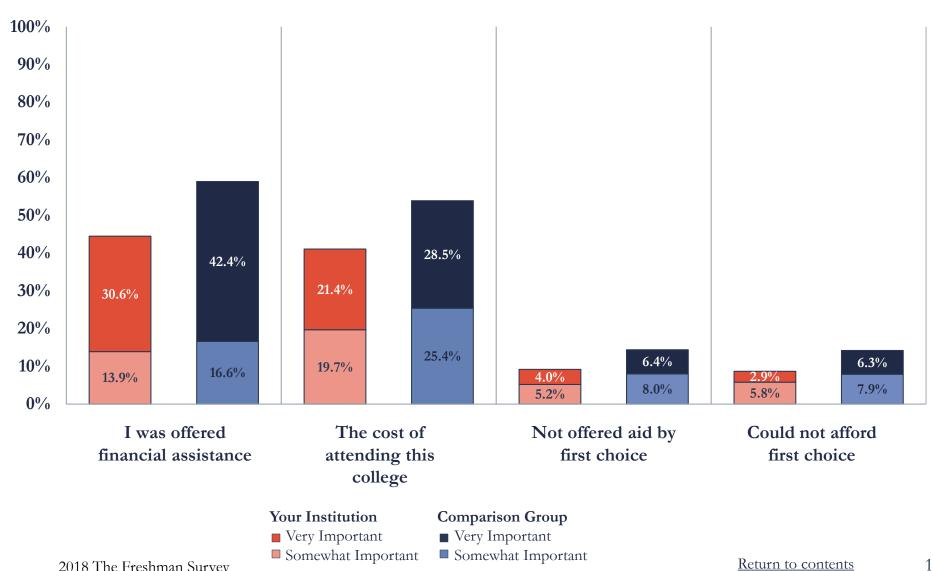


How important was each reason in your decision to attend this college?



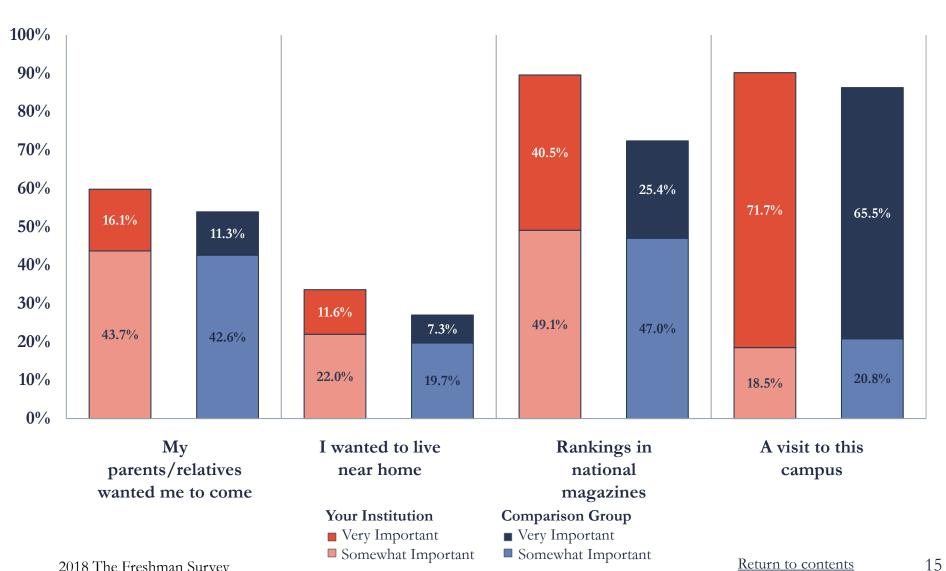


How important was each reason in your decision to attend this college?





How important was each reason in your decision to attend this college?

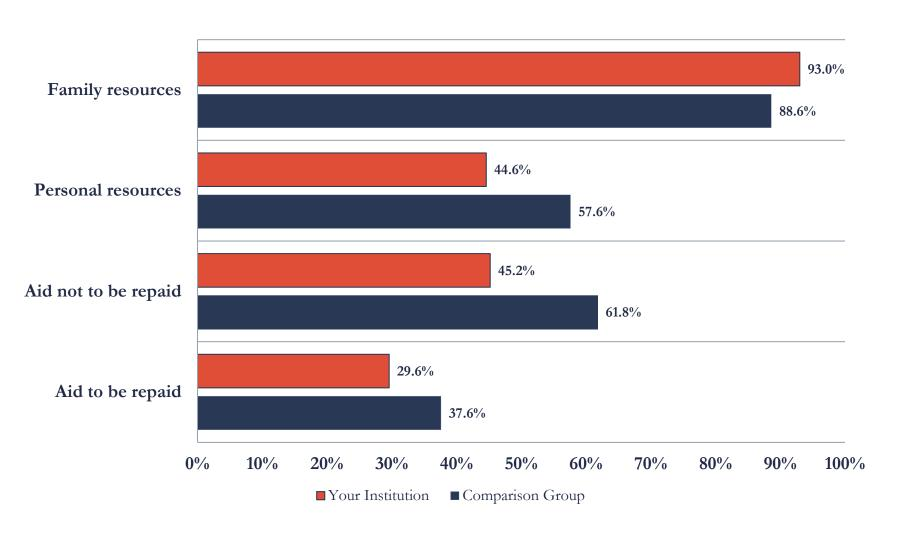




Economic factors play an important role in students' decisions about college.



Students' first year funding sources:

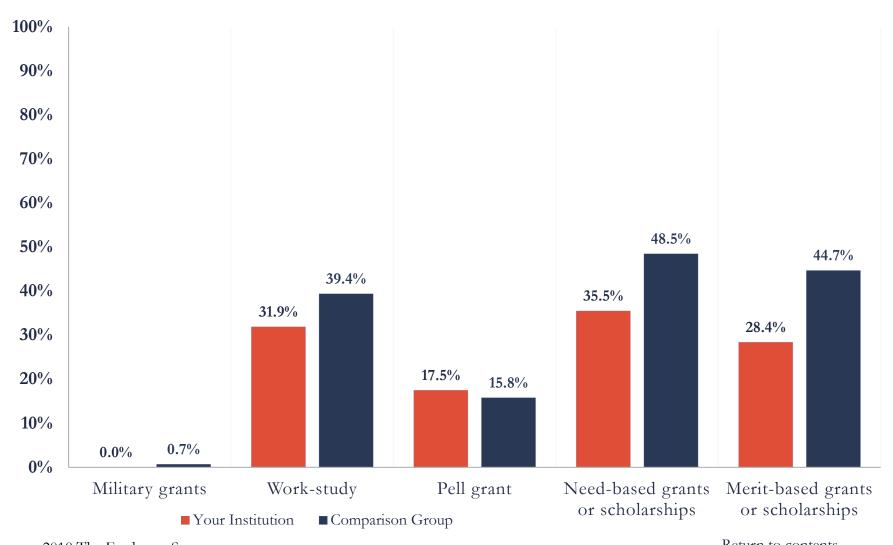


2018 The Freshman Survey Return to contents

17

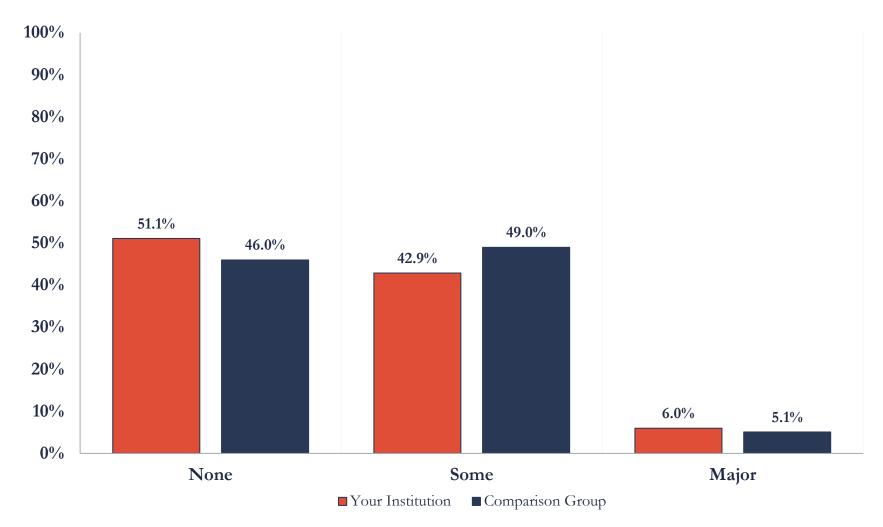


Did you receive any of the following forms of financial aid?





Do you have any concern about your ability to finance your college education?



2018 The Freshman Survey

Return to contents

19



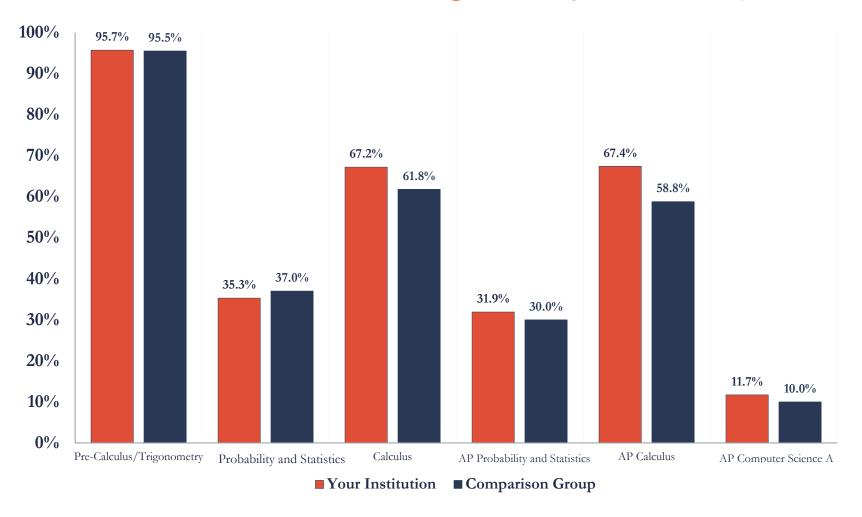
High School Experiences

Understanding students' established behaviors in high school helps foster skills, knowledge, and abilities in the curriculum and co-curriculum.



High School Experiences

Please mark which of the following courses you have completed.



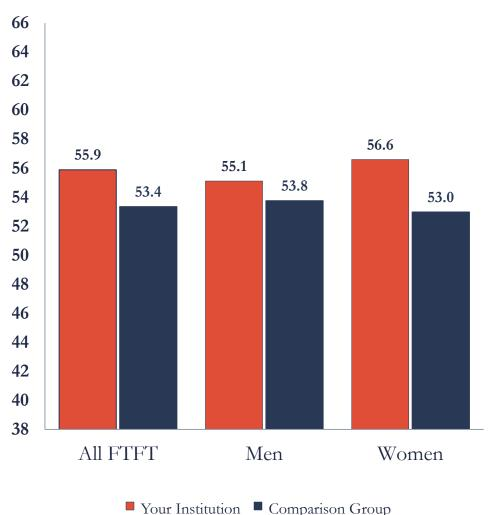
2018 The Freshman Survey Return to contents

21



Habits of Mind

Habits of Mind is a unified measure of the behaviors and traits associated with academic success. These learning behaviors are seen as the foundation for lifelong learning.



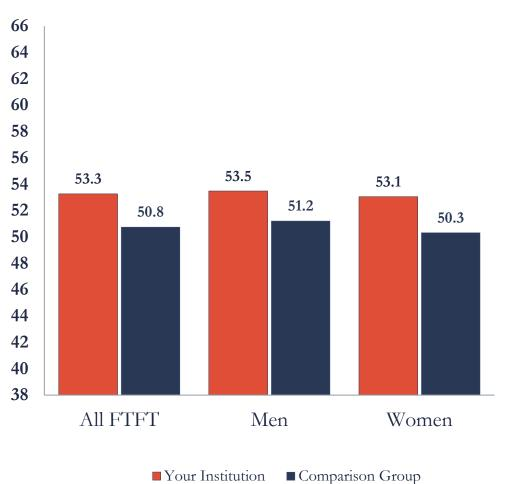
Construct Items

- Support your opinions with a logical argument
- Seek solutions to problems and explain them to others
- Seek alternative solutions to a problem
- Evaluate the quality or reliability of information you received
- Ask questions in class
- Take a risk because you felt you had more to gain
- Take on a challenge that scares you
- Explore topics on your own, even though it was not required for a class
- Analyze multiple sources of information before coming to a conclusion
- · Look up scientific research articles and resources
- · Accept mistakes as part of the learning process



Pluralistic Orientation

Pluralistic Orientation measures skills and dispositions appropriate for living and working in a diverse society.



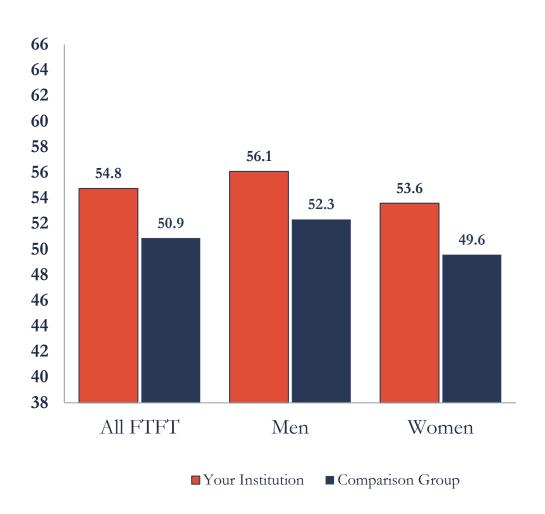
Construct Items

- Tolerance of others with different beliefs
- Ability to work cooperatively with diverse people
- Ability to discuss and negotiate controversial issues
- Openness to having my views challenged
- Ability to see the world from someone else's perspective
- Critical thinking skills
- Ability to manage your time effectively



Academic Self-Concept

Self-awareness and confidence in academic environments help students learn by encouraging their intellectual inquiry. *Academic Self-Concept* is a unified measure of students' beliefs about their abilities and confidence in academic environments.



Construct Items

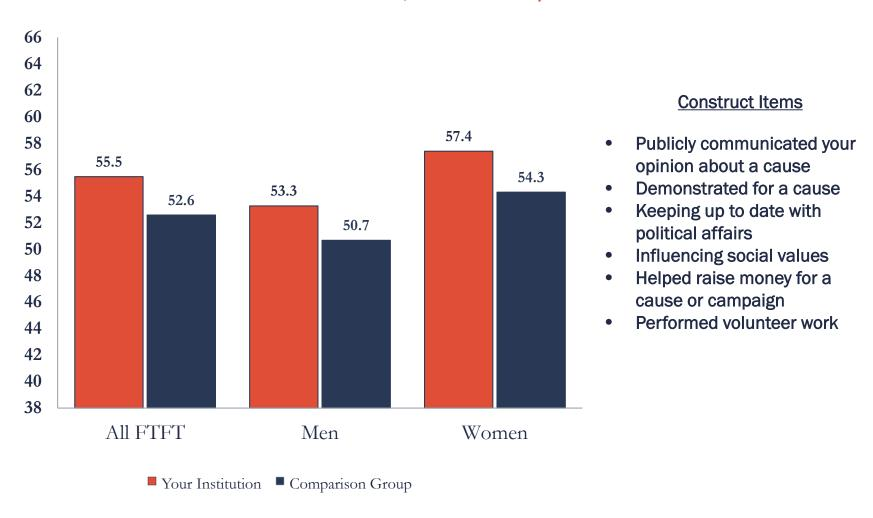
- Self-rated academic ability
- Self-rated mathematical ability
- Self-rated self-confidence (intellectual)
- Self-rated drive to achieve



Civic Engagement

Engaged citizens are a critical element in the functioning of our democratic society.

Civic Engagement measures the extent to which students are motivated and involved in civic, electoral and political activities.



2018 The Freshman Survey

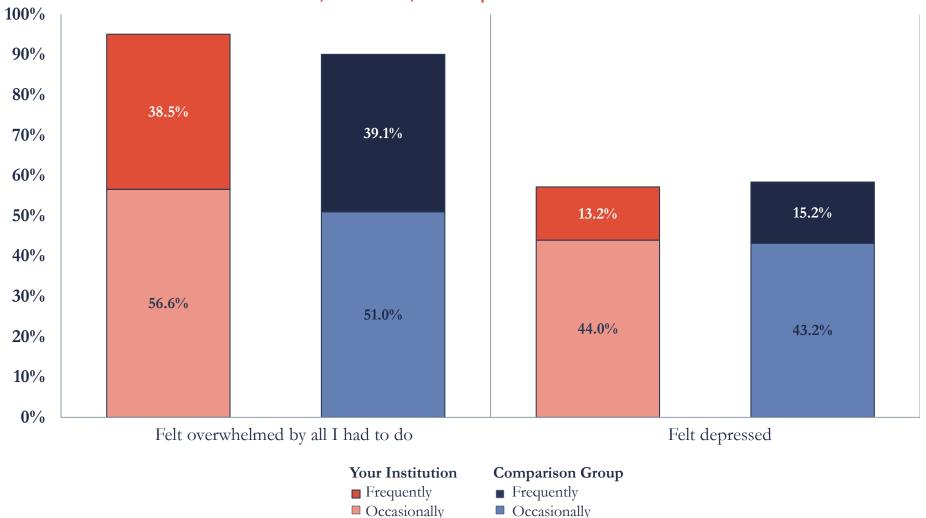
Return to contents

25



Health and Wellness

Students' physical and emotional well-being can affect many important aspects of the student experience including academic performance and persistence. These items gauge student behaviors, attitudes, and experiences related to health and wellness.



2018 The Freshman Survey Return to contents

26



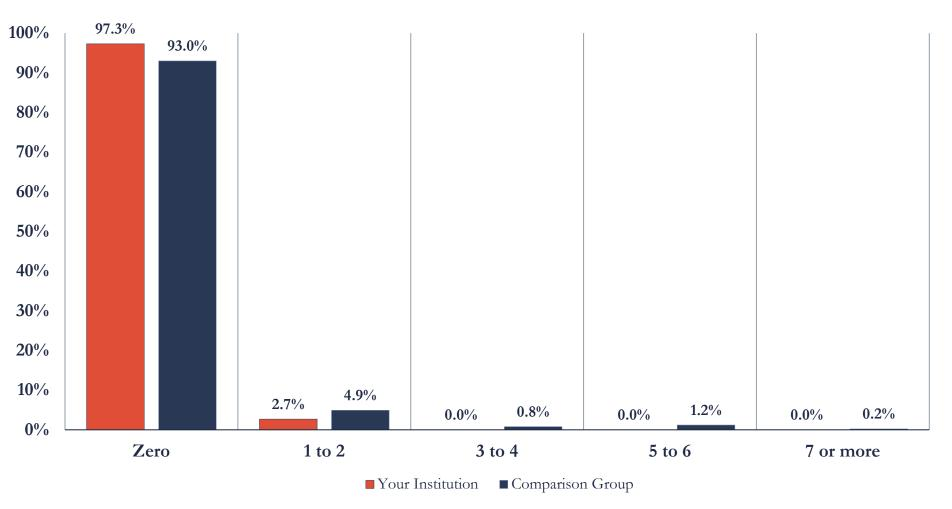
College Preparation

These items illustrate students' academic preparation.



Summer Bridge Program

How many weeks this summer did you participate in a bridge program at this institution?



2018 The Freshman Survey

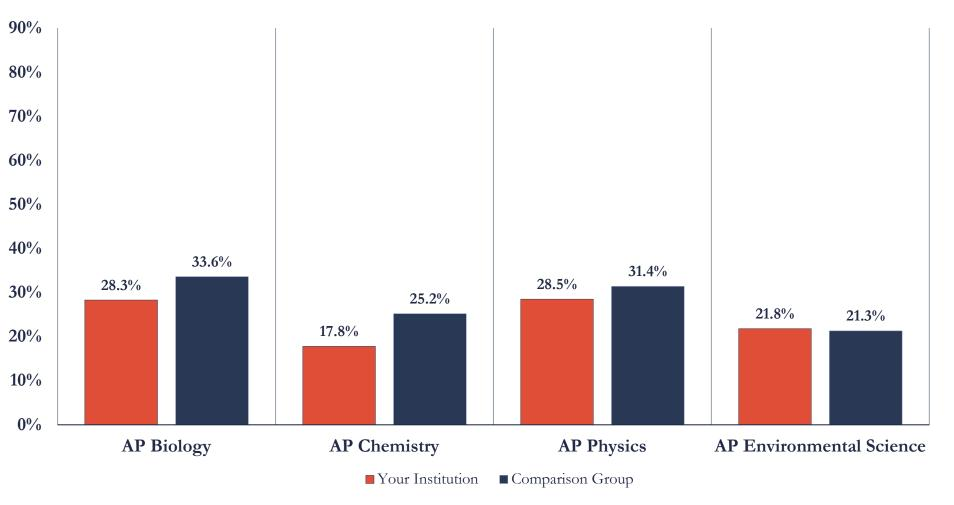
Return to contents

28



AP Coursework

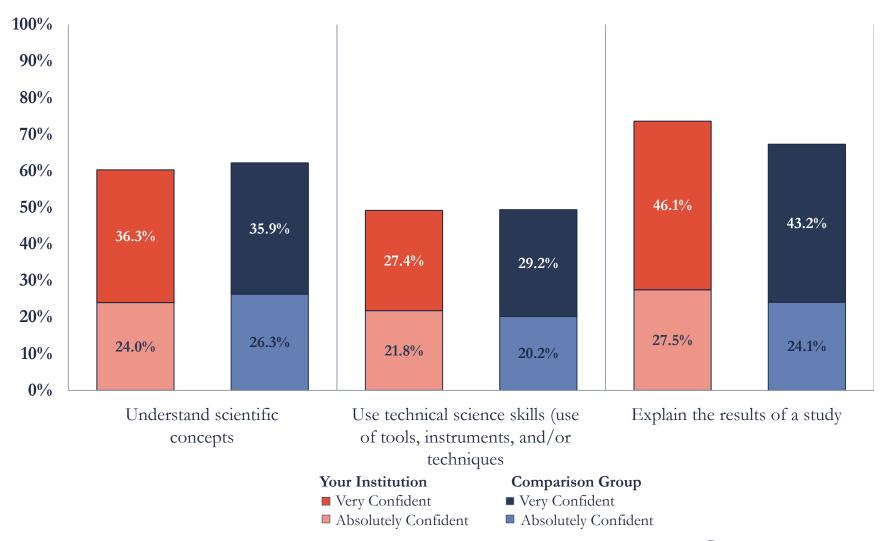
Please mark which of the following courses you have completed.





Science/Research Self-Efficacy

How confident are you that you can do the following?





Expectations for College: Major and Career

Understanding students' intended majors and career aspirations helps them plot an intentional and meaningful course of study.



Expectations: Major

Please indicate your intended major.

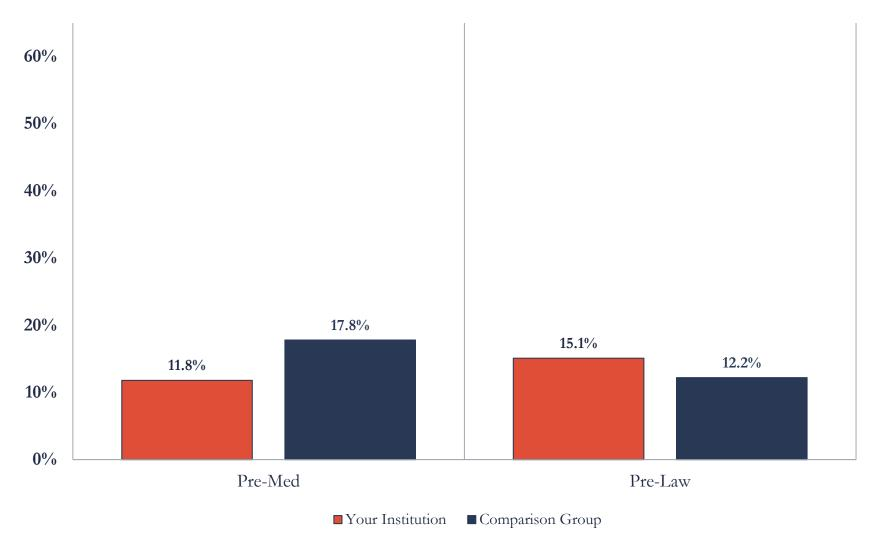
	Your <u>Inst</u>	Comp Group		Your <u>Inst</u>	Comp <u>Group</u>
Agriculture	0.0%	0.0%	Fine Arts	0.0%	2.5%
Biological Sciences	14.9%	20.2%	Mathematics or Computer Science	5.5%	9.8%
Business	8.3%	2.8%	Physical Science	0.0%	0.0%
Education	0.6%	0.4%	Social Science	30.4%	17.3%
Engineering	1.7%	6.6%	Justice and Security	0.0%	0.1%
English	0.0%	2.5%	Library Science	0.0%	0.0%
Health Professions	0.0%	1.9%	Other Non-technical	3.3%	1.5%
History or Political Science	14.4%	11.2%	Undecided	18.8%	20.5%
Arts & Humanities	2.2%	2.5%			

2018 The Freshman Survey 32



Expectations: Major

Do you consider yourself Pre-Med or Pre-Law?





Expectations: Career

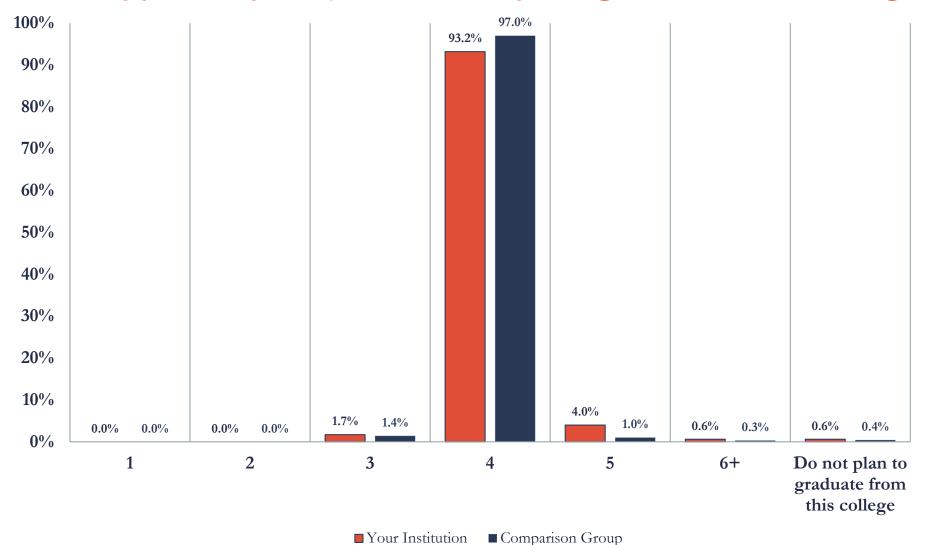
Please indicate your intended career.

Agriculture/Natural Resources	Your Inst 0.5%	Comp Group 1.4%	Health Professional	Your Inst 1.6%	Comp Group 3.4%
Artist	2.7%	4.9%	Homemaker/Stay-at-Home Parent	0.0%	0.1%
Business	29.3%	10.8%	Information Technology Professional	2.7%	4.6%
Business (Admin Assistant)	0.0%	0.0%	Lawyer	9.2%	7.2%
Clergy	0.0%	0.1%	Military	0.0%	0.0%
College Faculty	0.0%	1.6%	Nurse	0.0%	0.3%
Communications	1.1%	1.4%	Research Scientist	2.7%	8.5%
Doctor (MD or DDS)	7.6%	10.8%	Service Industry	0.0%	0.1%
Education (elementary/secondary)	1.1%	1.8%	Skilled worker	0.0%	0.1%
Engineer	2.7%	6.1%	Social/Non-Profit Services	1.6%	0.8%
Government	5.4%	3.8%	Other	3.3%	5.0%



Expectations: Time-to-Degree

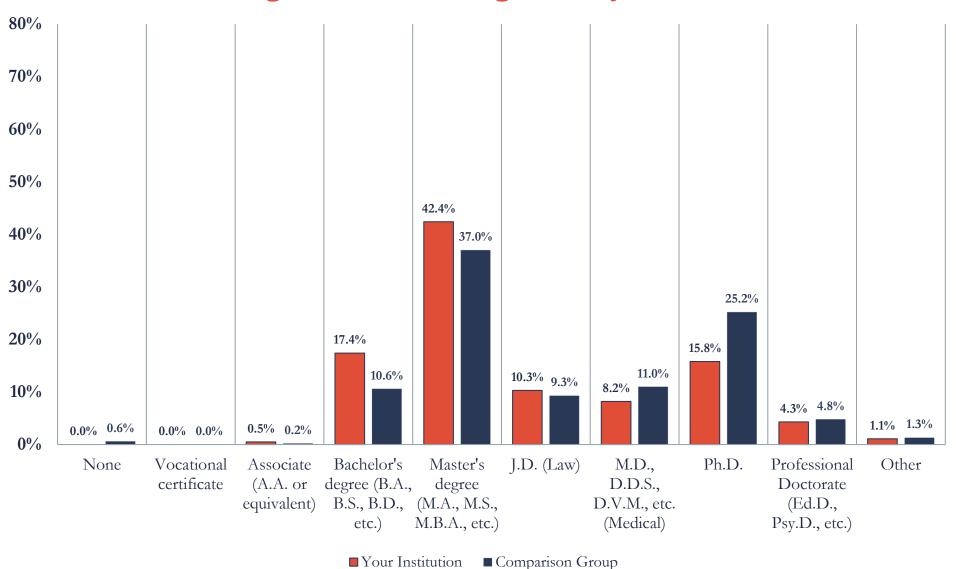
How many years do you expect it will take you to graduate from this college?





Expectations: Degree Aspirations

What is the highest academic degree that you intend to attain?

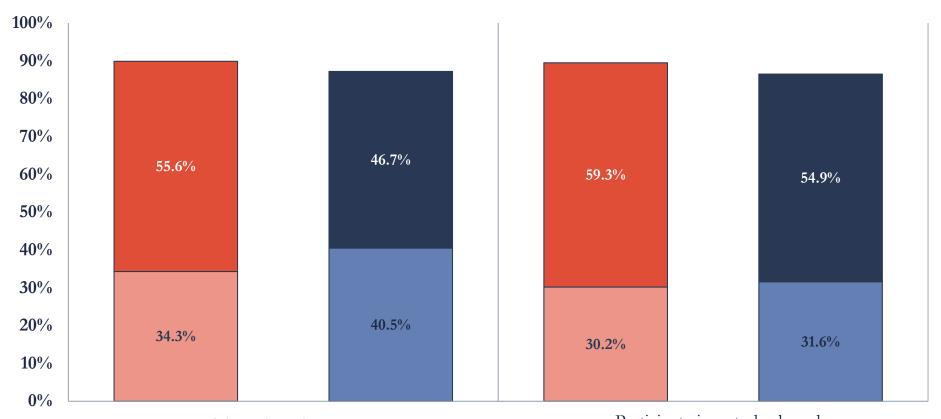




Understanding students' expectations helps provide opportunities for students to grow intellectually, interpersonally, and affectively.



What is your best guess as to the chances that you will:



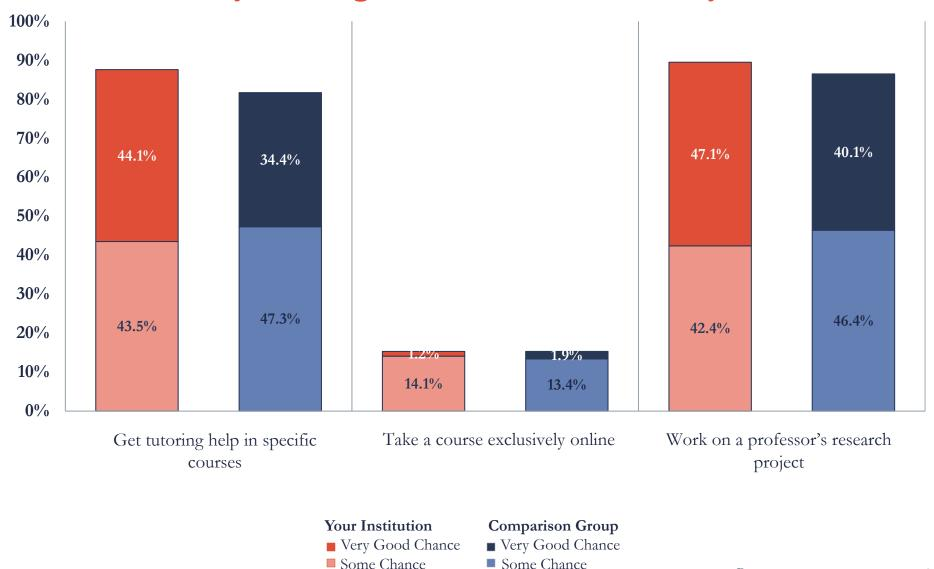
Participate in volunteer or community service work

Participate in a study abroad program



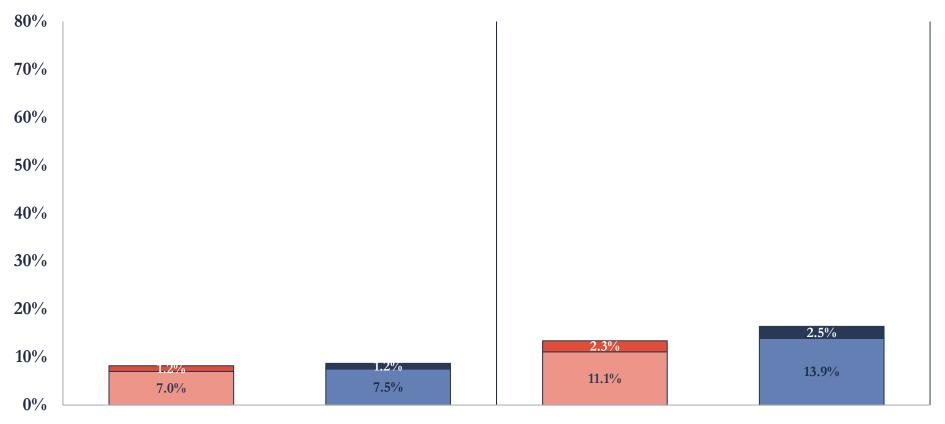


What is your best guess as to the chances that you will:





What is your best guess as to the chances that you will:



Take a leave of absence from this college temporarily

Transfer to another college before graduating





The more you get to know your students, the better you can understand their needs.

For more information about HERI/CIRP Surveys

The Freshman Survey
Your First College Year Survey
Diverse Learning Environments Survey
College Senior Survey
Staff Climate Survey
The Faculty Survey

Please contact: heri@ucla.edu (310) 825-1925 www.heri.ucla.edu